

City of Killeen

QUARTERLY INVESTMENT REPORT

For the Quarter Ended

December 31, 2016

Prepared by

Valley View Consulting, L.L.C.

The investment portfolio of the City of Killeen is in compliance with the Public Funds Investment Act and the Investment Policy and Strategies.

Executive Director of Finance

Assistant Director of Finance

Disclaimer: These reports were compiled using information provided by the City. No procedures were performed to test the accuracy or completeness of this information. The market values included in these reports were obtained by Valley View Consulting, L.L.C. from sources believed to be accurate and represent proprietary valuation. Due to market fluctuations these levels are not necessarily reflective of current liquidation values. Yield calculations are not determined using standard performance formulas, are not representative of total return yields and do not account for investment advisor fees.

Summary

Quarter End Results by Investment Category:

		Decembe	September	tember 30, 2016					
Ave. Yield	E	Book Value		Market Value		Book Value	Market Value		
0.35%	\$	10,072,588	\$	10,072,588	\$	14,627,808	\$	14,627,808	
0.57%		53,225,841		53,225,841		30,049,679		30,049,679	
0.89%		34,406,061		34,406,061		27,128,245		27,128,245	
otals	\$	97,704,490	\$	97,704,490	\$	71,805,732	\$	71,805,732	
	0.35% 0.57% 0.89%	0.35% \$ 0.57% 0.89%	Ave. Yield Book Value 0.35% \$ 10,072,588 0.57% 53,225,841 0.89% 34,406,061	Ave. Yield Book Value 0.35% \$ 10,072,588 \$ 0.57% 0.89% 53,225,841 34,406,061	0.35% \$ 10,072,588 \$ 10,072,588 0.57% 53,225,841 53,225,841 0.89% 34,406,061 34,406,061	Ave. Yield Book Value Market Value 0.35% \$ 10,072,588 \$ 10,072,588 \$ \$ 0.57% 0.57% 53,225,841 53,225,841 0.89% 34,406,061 34,406,061	Ave. Yield Book Value Market Value Book Value 0.35% \$ 10,072,588 \$ 10,072,588 \$ 14,627,808 0.57% 53,225,841 53,225,841 30,049,679 0.89% 34,406,061 34,406,061 27,128,245	Ave. Yield Book Value Market Value Book Value Market Value 0.35% \$ 10,072,588 \$ 10,072,588 \$ 14,627,808 \$ 0.57% 0.57% 53,225,841 53,225,841 30,049,679 0.89% 34,406,061 34,406,061 27,128,245	

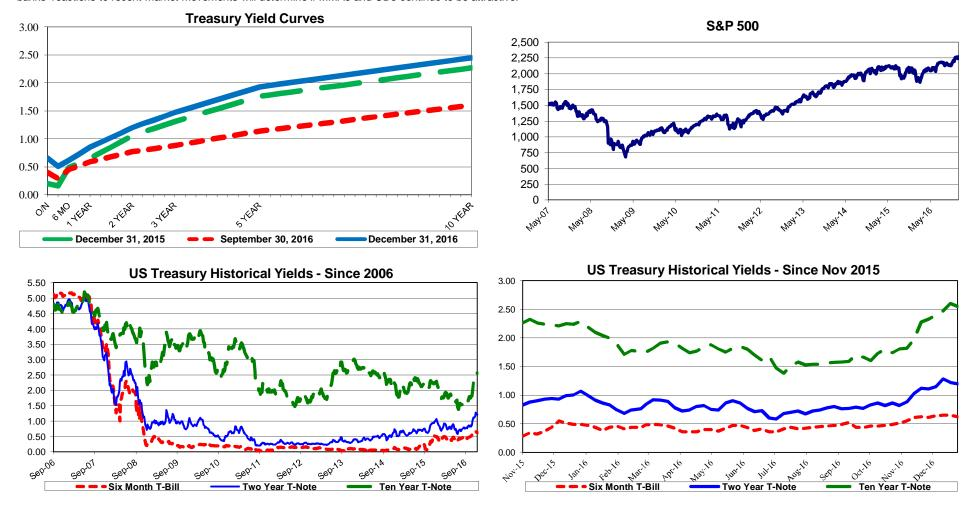
Current Quarter Average Yield (1)	Fiscal Year-to-Date Average Yield (2)								
Total Portfolio	0.66%				Total Portfolio	0.66%				
Rolling Three Mo. Treas. Yield	0.43%				Rolling Three Mo. Treas. Yield	0.43%				
Rolling Six Mo. Treas. Yield	0.50%		Rolling Six Mo. Treas. Yield	0.46%						
-					Quarterly TexPool Yield	0.46%				
			Interest Income		Bank Fees Offset					
	Quarterly	\$	118,903	\$	10,726					
	Year-to-date	\$	118,903	\$	10,726					

⁽¹⁾ Average Yield calculated using quarter end report yields and adjusted book values and does not reflect a total return analysis or account for advisory fees.

⁽²⁾ Fiscal Year-to-Date Average Yields calculated using quarter end report yields and adjusted book values and does not reflect a total return analysis or account for advisory fees.

Economic Overview 12/31/2016

The Federal Open Market Committee (FOMC) raised the Fed Funds target range to 0.50% - 0.75% (actual Fed Funds currently trading +/-65 bps). The FOMC also projected the possibility of three additional increases during 2017. Third Quarter US GDP revised up to 3.5%. Other economic data recorded mixed results. December Non Farm Payroll Employment provided 156.000 new jobs. The US Stock markets recorded record highs. Treasury yields peaked and settled slightly lower. When available, CD and Taxable Municipal yields generally exceed government securities. The banks' reactions to recent market movements will determine if MMAs and CDs continue to be attractive.



Investment Holdings December 31, 2016

Description	Datings	Coupon/ Discount	Maturity Date	Settlement Date	Par Value	Book Value	Market Price	Market Value	Life	Yield
BBVA Demand Account (3)	Katiliys	0.35%	01/01/17	12/31/16	\$ 10,050,293	\$ 10,050,293	1.00	\$ 10,050,293	(Days)	0.35%
Cash on Hand		0.00%	01/01/17	12/31/16	11,180	11.180	1.00	11,180	1	0.00%
Union State Bank		0.00%	01/01/17	12/31/16	11,116	11,116	1.00	11,116	1	0.00%
FILA (IDP)		0.13%	01/01/17	12/31/16	6,087,092	6,087,092	1.00	6,087,092	1	0.13%
Southside Bank MMA		0.47 %	01/01/17	12/31/16	4,615,506	4,615,506	1.00	4,615,506	1	0.47 %
LegacyTexas MMA		0.40%	01/01/17	12/31/16	2,658,164	2,658,164	1.00	2,658,164	1	0.40%
Green Bank MMA		0.40%	01/01/17	12/31/16	9,037,524	9,037,524	1.00	9,037,524	1	0.40%
NexBank MMA		0.82%	01/01/17	12/31/16	10,006,679	10,006,679	1.00	10,006,679	1	0.82%
	۸ ۸ ۸ m	0.62%	01/01/17	12/31/16			1.00		1	0.50%
TexasDAILY	AAAm				2,799	2,799		2,799		
TexPool	AAAm	0.46%	01/01/17	12/31/16	20,814,741	20,814,741	1.00	20,814,741	1	0.46%
TexSTAR	AAAm	0.48%	01/01/17	12/31/16	3,335	3,335	1.00	3,335	1	0.48%
Central National Bank CD		0.71%	01/03/17	03/07/16	1,000,000	1,000,000	100.00	1,000,000	3	0.71%
Central National Bank CD		0.80%	01/03/17	02/01/16	1,006,018	1,006,018	100.00	1,006,018	3	0.80%
Central National Bank CD		0.85%	02/01/17	02/01/16	1,006,394	1,006,394	100.00	1,006,394	32	0.85%
Comerica Bank CD		0.80%	03/02/17	03/02/15	2,028,287	2,028,287	100.00	2,028,287	61	0.80%
Central National Bank CD		1.01%	03/09/17	09/09/15	3,030,537	3,030,537	100.00	3,030,537	68	1.01%
Central National Bank CD		0.95%	04/26/17	04/26/15	2,050,101	2,050,101	100.00	2,050,101	116	0.95%
LegacyTexas Bank CD		0.75%	05/01/17	05/06/16	1,004,406	1,004,406	100.00	1,004,406	121	0.75%
LegacyTexas Bank CD		0.86%	05/01/17	06/21/16	1,004,320	1,004,320	100.00	1,004,320	121	0.86%
LegacyTexas Bank CD		0.75%	05/01/17	08/09/16	2,005,018	2,005,018	100.00	2,005,018	121	0.75%
LegacyTexas Bank CD		0.77%	06/01/17	05/06/16	1,004,523	1,004,523	100.00	1,004,523	152	0.77%
LegacyTexas Bank CD		0.90%	06/01/17	06/21/16	1,004,521	1,004,521	100.00	1,004,521	152	0.90%
LegacyTexas Bank CD		0.79%	07/03/17	05/06/16	1,004,641	1,004,641	100.00	1,004,641	184	0.79%
Central National Bank CD		0.82%	08/01/17	09/30/16	1,000,000	1,000,000	100.00	1,000,000	213	0.82%
LegacyTexas Bank CD		0.80%	08/01/17	08/09/16	2,005,353	2,005,353	100.00	2,005,353	213	0.80%
LegacyTexas Bank CD		0.75%	08/01/17	10/03/16	1,001,254	1,001,254	100.00	1,001,254	213	0.75%
LegacyTexas Bank CD		0.85%	09/01/17	08/09/16	2,005,688	2,005,688	100.00	2,005,688	244	0.85%
Green Bank CD		0.80%	09/01/17	11/01/16	4,000,000	4,000,000	100.00	4,000,000	244	0.80%
Origin Bank CD		1.25%	01/02/18	12/02/16	245,000	245,000	100.00	245,000	367	1.25%
Southside Bank CD		0.97%	01/03/18	12/02/16	4,000,000	4,000,000	100.00	4,000,000	368	0.97%
LegacyTexas Bank CD		1.20%	06/01/18	12/29/16	3,000,000	3,000,000	100.00	3,000,000	517	1.20%
					\$ 97,704,490	\$ 97,704,490		\$ 97,704,490	72	0.66%
					+ 0.,.04,400	+ 01,104,400		+ 01,104,430	(1)	(2)
									(')	(-)

⁽¹⁾ Weighted average life - For purposes of calculating weighted average life, cash equivalent investments are assumed to have a one day maturity.

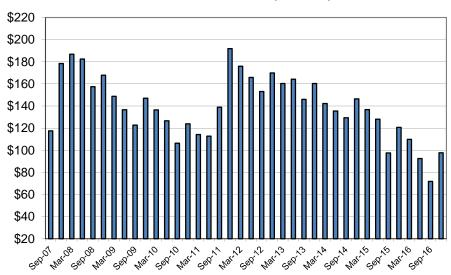
⁽²⁾ Weighted average yield to maturity - The weighted average yield to maturity is based on adjusted book value, realized and unrealized gains/losses and investment advisory fees are not considered. The yield for the reporting month is used for cash equivalent investments.

⁽³⁾ Bank Fees Offset Equivalent Yield - Compensating balance in bank operating account yielded a blended equivalent investment yield as a result of Bank fees offset.

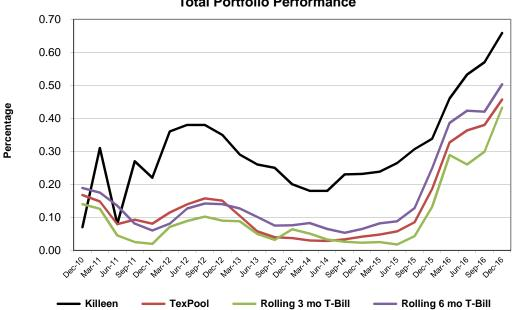
Portfolio Composition

Securities/CDs 35% Pools/MMA 555%

Total Portfolio (Millions)



Total Portfolio Performance



Book Value Comparison

			Septembe	r 30, 2016	-	_	Decembe	r 31, 2016
	Coupon/	Maturity			Purchases/	les/Adjust/		
Description	Discount	Date	Par Value	Book Value	Adjustments	<i>l</i> laturities	Par Value	Book Value
BBVA Demand Account	0.35%	01/01/17	\$ 14,605,417	\$ 14,605,417	\$ -	\$ (4,555,124)		\$ 10,050,293
Cash on Hand	0.00%	01/01/17	11,280	11,280		(100)	11,180	11,180
Union State Bank	0.15%	01/01/17	11,112	11,112	4		11,116	11,116
FILA (IDP)	0.47%	01/01/17	6,079,906	6,079,906	7,186		6,087,092	6,087,092
Southside Bank MMA	0.60%	01/01/17	4,609,014	4,609,014	6,492		4,615,506	4,615,506
LegacyTexas MMA	0.40%	01/01/17	2,655,493	2,655,493	2,671		2,658,164	2,658,164
Green Bank MMA	0.66%	01/01/17	9,024,439	9,024,439	13,086		9,037,524	9,037,524
NexBank MMA	0.82%	01/01/17	_	_	10,006,679		10,006,679	10,006,679
TexasDAILY	0.50%	01/01/17	2,796	2,796	3		2,799	2,799
TexPool	0.46%	01/01/17	7,674,700	7,674,700	13,140,042		20,814,741	20,814,741
TexSTAR	0.48%	01/01/17	3,331	3,331	4		3,335	3,335
LegacyTexas Bank CD	0.65%	10/03/16	1,004,299	1,004,299		(1,004,299)	_	_
Central National Bank CD	0.61%	10/31/16	2,000,000	2,000,000		(2,000,000)	_	_
Wallis State Bank CD	0.70%	11/01/16	1,003,493	1,003,493		(1,003,493)	_	_
Wallis State Bank CD	0.71%	12/01/16	1,003,543	1,003,543		(1,003,543)	_	_
Central National Bank CD	0.71%	01/03/17	1,000,000	1,000,000			1,000,000	1,000,000
Central National Bank CD	0.80%	01/03/17	1,003,993	1,003,993	2,024		1,006,018	1,006,018
Central National Bank CD	0.85%	02/01/17	1,004,243	1,004,243	2,152		1,006,394	1,006,394
Comerica Bank CD	0.80%	03/02/17	2,024,247	2,024,247	4,040		2,028,287	2,028,287
Central National Bank CD	1.01%	03/09/17	3,022,915	3,022,915	7,621		3,030,537	3,030,537
Central National Bank CD	0.95%	04/26/17	2,045,203	2,045,203	4,897		2,050,101	2,050,101
LegacyTexas Bank CD	0.75%	05/01/17	1,002,530	1,002,530	1,876		1,004,406	1,004,406
LegacyTexas Bank CD	0.86%	05/01/17	1,002,169	1,002,169	2,150		1,004,320	1,004,320
LegacyTexas Bank CD	0.75%	05/01/17	2,001,274	2,001,274	3,744		2,005,018	2,005,018
LegacyTexas Bank CD	0.77%	06/01/17	1,002,597	1,002,597	1,926		1,004,523	1,004,523
LegacyTexas Bank CD	0.90%	06/01/17	1,002,270	1,002,270	2,251		1,004,521	1,004,521
LegacyTexas Bank CD	0.79%	07/03/17	1,002,665	1,002,665	1,976		1,004,641	1,004,641
Central National Bank CD	0.82%	08/01/17	1,000,000	1,000,000			1,000,000	1,000,000
LegacyTexas Bank CD	0.80%	08/01/17	2,001,359	2,001,359	3,994		2,005,353	2,005,353
LegacyTexas Bank CD	0.75%	08/01/17		_	1,001,254		1,001,254	1,001,254
LegacyTexas Bank CD	0.85%	09/01/17	2,001,444	2,001,444	4,244		2,005,688	2,005,688
Green Bank CD	0.80%	09/01/17	<i>.</i> –	, , <u> </u>	4,000,000		4,000,000	4,000,000
Origin Bank CD	1.25%	01/02/18	_	_	245,000		245,000	245,000
Southside Bank CD	0.97%	01/03/18	_	_	4,000,000		4,000,000	4,000,000
LegacyTexas Bank CD	1.20%	06/01/18	_	_	3,000,000		3,000,000	3,000,000
TOTAL			\$ 71,805,732	\$ 71,805,732	\$ 35,465,317	\$ (9,566,559)	\$ 97,704,490	\$ 97,704,490

Market Value Comparison

			Septembe	r 30, 2016		Decembe	er 31, 2016
	Coupon/	Maturity		_	Qtr to Qtr		_
Description	Discount	Date	Par Value	Market Value	Change	Par Value	Market Value
BBVA Demand Account	0.35%	01/01/17	\$ 14,605,417	\$ 14,605,417	\$ (4,555,124)	\$ 10,050,293	\$ 10,050,293
Cash on Hand	0.00%	01/01/17	11,280	11,280	(100)	11,180	11,180
Union State Bank	0.15%	01/01/17	11,112	11,112	4	11,116	11,116
FILA (IDP)	0.47%	01/01/17	6,079,906	6,079,906	7,186	6,087,092	6,087,092
Southside Bank MMA	0.60%	01/01/17	4,609,014	4,609,014	6,492	4,615,506	4,615,506
LegacyTexas MMA	0.40%	01/01/17	2,655,493	2,655,493	2,671	2,658,164	2,658,164
Green Bank MMA	0.66%	01/01/17	9,024,439	9,024,439	13,086	9,037,524	9,037,524
NexBank MMA	0.82%	01/01/17	_	_	10,006,679	10,006,679	10,006,679
TexasDAILY	0.50%	01/01/17	2,796	2,796	3	2,799	2,799
TexPool	0.46%	01/01/17	7,674,700	7,674,700	13,140,042	20,814,741	20,814,741
TexSTAR	0.48%	01/01/17	3,331	3,331	4	3,335	3,335
LegacyTexas Bank CD	0.65%	10/03/16	1,004,299	1,004,299	(1,004,299)	_	_
Central National Bank CD	0.61%	10/31/16	2,000,000	2,000,000	(2,000,000)	_	_
Wallis State Bank CD	0.70%	11/01/16	1,003,493	1,003,493	(1,003,493)	_	_
Wallis State Bank CD	0.71%	12/01/16	1,003,543	1,003,543	(1,003,543)	_	_
Central National Bank CD	0.71%	01/03/17	1,000,000	1,000,000		1,000,000	1,000,000
Central National Bank CD	0.80%	01/03/17	1,003,993	1,003,993	2,024	1,006,018	1,006,018
Central National Bank CD	0.85%	02/01/17	1,004,243	1,004,243	2,152	1,006,394	1,006,394
Comerica Bank CD	0.80%	03/02/17	2,024,247	2,024,247	4,040	2,028,287	2,028,287
Central National Bank CD	1.01%	03/09/17	3,022,915	3,022,915	7,621	3,030,537	3,030,537
Central National Bank CD	0.95%	04/26/17	2,045,203	2,045,203	4,897	2,050,101	2,050,101
LegacyTexas Bank CD	0.75%	05/01/17	1,002,530	1,002,530	1,876	1,004,406	1,004,406
LegacyTexas Bank CD	0.86%	05/01/17	1,002,169	1,002,169	2,150	1,004,320	1,004,320
LegacyTexas Bank CD	0.75%	05/01/17	2,001,274	2,001,274	3,744	2,005,018	2,005,018
LegacyTexas Bank CD	0.77%	06/01/17	1,002,597	1,002,597	1,926	1,004,523	1,004,523
LegacyTexas Bank CD	0.90%	06/01/17	1,002,270	1,002,270	2,251	1,004,521	1,004,521
LegacyTexas Bank CD	0.79%	07/03/17	1,002,665	1,002,665	1,976	1,004,641	1,004,641
Central National Bank CD	0.82%	08/01/17	1,000,000	1,000,000		1,000,000	1,000,000
LegacyTexas Bank CD	0.80%	08/01/17	2,001,359	2,001,359	3,994	2,005,353	2,005,353
LegacyTexas Bank CD	0.75%	08/01/17	· · · -	, , , <u> </u>	1,001,254	1,001,254	1,001,254
LegacyTexas Bank CD	0.85%	09/01/17	2,001,444	2,001,444	4,244	2,005,688	2,005,688
Green Bank CD	0.80%	09/01/17	, , , <u> </u>	<i>.</i> –	4,000,000	4,000,000	4,000,000
Origin Bank CD	1.25%	01/02/18	_	_	245,000	245,000	245,000
Southside Bank CD	0.97%	01/03/18	_	_	4,000,000	4,000,000	4,000,000
LegacyTexas Bank CD	1.20%	06/01/18	_	-	3,000,000	3,000,000	3,000,000
TOTAL			\$ 71,805,732	\$ 71,805,732	\$ 25,898,758	\$ 97,704,490	\$ 97,704,490

Allocation December 31, 2016

Book & Market Value	Maturity Date	Total	Ir	Pooled evestments	Ge	neral Fund	Special Revenue	Ε	nterprise Funds	Capital Projects	nployee efit Trust
BBVA Demand Account	01/01/17	\$ 10,050,293	\$	8,757,662	\$	_	\$ 442,995	\$	211,547	\$ 558,682	\$ 79,406
Cash on Hand	01/01/17	11,180				5,080	2,000		4,100		
Union State Bank	01/01/17	11,116								11,116	
FILA (IDP)	01/01/17	6,087,092		6,087,092							
Southside Bank MMA	01/01/17	4,615,506		4,615,506							
LegacyTexas MMA	01/01/17	2,658,164		2,658,164							
Green Bank MMA	01/01/17	9,037,524		9,037,524							
NexBank MMA	01/01/17	10,006,679		10,006,679							
TexasDAILY	01/01/17	2,799		2,799							
TexPool	01/01/17	20,814,741		20,814,741							
TexSTAR	01/01/17	3,335		3,335							
Central National Bank CD	01/03/17	1,000,000		1,000,000							
Central National Bank CD	01/03/17	1,006,018				1,006,018					
Central National Bank CD	02/01/17	1,006,394				1,006,394					
Comerica Bank CD	03/02/17	2,028,287				2,028,287					
Central National Bank CD	03/09/17	3,030,537								3,030,537	
Central National Bank CD	04/26/17	2,050,101								2,050,101	
LegacyTexas Bank CD	05/01/17	1,004,406		1,004,406							
LegacyTexas Bank CD	05/01/17	1,004,320		1,004,320							
LegacyTexas Bank CD	05/01/17	2,005,018		2,005,018							
LegacyTexas Bank CD	06/01/17	1,004,523		1,004,523							
LegacyTexas Bank CD	06/01/17	1,004,521		1,004,521							
LegacyTexas Bank CD	07/03/17	1,004,641		1,004,641							
Central National Bank CD	08/01/17	1,000,000		1,000,000							
LegacyTexas Bank CD	08/01/17	2,005,353		2,005,353							
LegacyTexas Bank CD	08/01/17	1,001,254		1,001,254							
LegacyTexas Bank CD	09/01/17	2,005,688		2,005,688							
Green Bank CD	09/01/17	4,000,000		4,000,000							
Origin Bank CD	01/02/18	245,000		245,000							
Southside Bank CD	01/03/18	4,000,000		4,000,000							
LegacyTexas Bank CD	06/01/18	3,000,000		3,000,000							
Totals		\$ 97,704,490	\$	87,268,228	\$	4,045,779	\$ 444,995	\$	215,647	\$ 5,650,435	\$ 79,406

Allocation September 30, 2016

Book & Market Value	Maturity Date	Total	lr	Pooled nvestments	Ger	neral Fund	Special Revenue	E	Enterprise Funds		Capital Projects		mployee nefit Trust
BBVA Demand Account	10/01/16	\$ 14,605,417	\$	13,551,777	\$	-	\$ 65,388	\$	402	\$	439,553	\$	548,296
Cash on Hand	10/01/16	11,280				5,080	2,000		4,200				
Union State Bank	10/01/16	11,112									11,112		
FILA (IDP)	10/01/16	6,079,906		6,079,906									
Southside Bank MMA	10/01/16	4,609,014		4,609,014									
LegacyTexas MMA	10/01/16	2,655,493		2,655,493									
Green Bank MMA	10/01/16	9,024,439		9,024,439									
TexasDAILY	10/01/16	2,796		2,796									
TexPool	10/01/16	7,674,700		7,674,700									
TexSTAR	10/01/16	3,331		3,331									
LegacyTexas Bank CD	10/03/16	1,004,299				1,004,299							
Central National Bank CD	10/31/16	2,000,000		2,000,000									
Wallis State Bank CD	11/01/16	1,003,493				1,003,493							
Wallis State Bank CD	12/01/16	1,003,543				1,003,543							
Central National Bank CD	01/03/17	1,000,000		1,000,000									
Central National Bank CD	01/03/17	1,003,993				1,003,993							
Central National Bank CD	02/01/17	1,004,243				1,004,243							
Comerica Bank CD	03/02/17	2,024,247				2,024,247							
Central National Bank CD	03/09/17	3,022,915									3,022,915		
Central National Bank CD	04/26/17	2,045,203									2,045,203		
LegacyTexas Bank CD	05/01/17	1,002,530		1,002,530									
LegacyTexas Bank CD	05/01/17	1,002,169		1,002,169									
LegacyTexas Bank CD	05/01/17	2,001,274		2,001,274									
LegacyTexas Bank CD	06/01/17	1,002,597		1,002,597									
LegacyTexas Bank CD	06/01/17	1,002,270		1,002,270									
LegacyTexas Bank CD	07/03/17	1,002,665		1,002,665									
Central National Bank CD	08/01/17	1,000,000		1,000,000									
LegacyTexas Bank CD	08/01/17	2,001,359		2,001,359									
LegacyTexas Bank CD	09/01/17	2,001,444		2,001,444									
Totals		\$ 71,805,732	\$	58,617,764	\$	7,048,899	\$ 67,388	\$	4,602	\$	5,518,783	\$	548,296